

# SC15MLX MBP Compressor R404A/R507 220-240V 50Hz

## General

Code number	104L2869
Approvals	EN 60335-2-34
Compressors on pallet	80

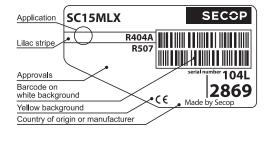
## **Application**

Application		M	BP
Frequency	Hz	50	60
Evaporating temperature	°C	-23.3 to 7.2	_
Voltage range	V	198 - 254	_
Max. condensing temperature continuous (short)	°C	50 (60)	_
Max. winding temperature continuous (short)	°C	125 (135)	_

## **Cooling requirements**

Frequency	Hz		50			60		
Application		LBP	MBP	HBP	LBP	MBP	НВР	
32°C		_	F <sub>2</sub>	_	_	_	_	
38°C		-	F <sub>2</sub>	_	_	_	_	
43°C		_	_	_	_	_	_	
·								

Remarks on application:



S = Static cooling normally sufficient

= Oil cooling

F<sub>1</sub> = Fan cooling 1.5 m/s (compressor compartment temperature equal to ambient temperature)

F<sub>2</sub> = Fan cooling 3.0 m/s necessary

SG = Suction gas cooling normally sufficent

= not applicable in this area

### Motor

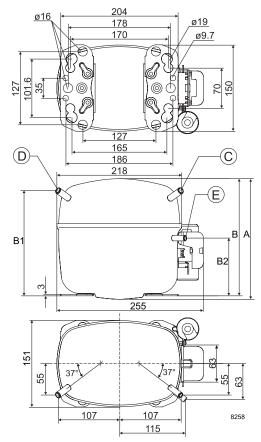
Motor type		CSIR			
LRA (rated after 4 sec. UL984), HST   LST	Α	23.5	_		
Cut in Current, HST   LST	А	23.5	_		
Resistance, main   start winding (25°C)	Ω	3.3	14.0		

## Design

Displacement	cm <sup>3</sup>	15.28
Oil quantity (type)	cm <sup>3</sup>	600 (polyolester)
Maximum refrigerant charge	g	1300
Free gas volume in compressor	cm <sup>3</sup>	1460
Weight without electrical equipment	kg	14.0

#### **Dimensions**

Height	mm	Α	219
		В	213
		B1	193
		B2	110
Suction connector	location/I.D. mm   angle	С	10.2   37°
	material   comment		Copper   Rubber plug
Process connector	location/I.D. mm   angle	D	6.2   37°
	material   comment		Copper   Rubber plug
Discharge connector	location/I.D. mm   angle	Е	6.2   37°
	material   comment		Copper   Rubber plug
Oil cooler connector	location/I.D. mm   angle	F	_
	material   comment		_
Connector tolerance	I.D. mm		±0.09
Remarks:			

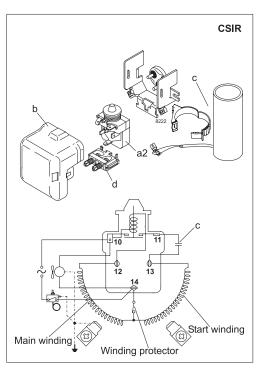


EN 12900 Household	(CECOMAF)	* 220V, 50Hz,	fan cooling F2

Evap. temp. in °C	-45	-40	-35	-30	-25	-23.3	-20	-15	-10	-6.7	-5	0	5	7.2	10	15	20
Capacity in W						710	829	1038	1285	1471	1574	1909	2293	2478			
Power cons. in W						613	654	717	780	822	845	911	979	1010			
Current cons. in A						4.01	4.18	4.44	4.73	4.92	5.03	5.34	5.68	5.83			
COP in W/W						1.16	1.27	1.45	1.65	1.79	1.86	2.10	2.34	2.45			

<b>ASHRAE</b>	MBP	220V, 50Hz,	fan cooling F

Evap. temp. in °C	-45	-40	-35	-30	-25	-23.3	-20	-15	-10	-6.7	-5	0	5	7.2	10	15	20
Capacity in W						650	758	951	1183	1359	1458	1780	2155	2338			
Power cons. in W						637	686	760	835	884	910	986	1064	1100			
Current cons. in A						4.13	4.32	4.62	4.94	5.16	5.28	5.63	6.01	6.18			
COP in W/W						1.02	1.10	1.25	1.42	1.54	1.60	1.80	2.02	2.13			



Accessories for	SC15MLX	Figure	Code number
PTC starting device	6.3 mm spade connectors		_
1 10 starting device	4.8 mm spade connectors	l a1	_
Starting relay	6.3 mm spade connectors	a2	117U6013
Cover		b	103N2009
Start. capacitor 125 µF	6.3 mm spade connectors	С	117U5012
Cord relief		d	103N1004
Protection screen for F	PTC	g	_

Test conditions	EN 12900/ CECOMAF*	ASHRAE MBP
Condensing temperature	45°C	54.4°C
Ambient temperature	32°C	35°C
Suction gas temperature	32°C	35°C
Liquid temperature	no subcooling	46.1°C

Mounting accessories		Code number
Bolt joint for one comp.	Ø: 16 mm	118-1917
Bolt joint in quantities	Ø: 16 mm	118-1918
Snap-on in quantities	Ø: 16 mm	118-1919

Secop accepts no responsibility for possible errors in catalogs, brochures, and other printed material. Secop reserves the right to alter its products without notice. This also applies to products already on order provided that such alterations can be made without subsequential changes being necessary to specifications already agreed. All trademarks in this material are the property of the respective companies. Secop and the Secop logotype are trademarks of Secop GmbH. All rights reserved. www.secop.com